
I'm not robot	
	reCAPTCHA
Continue	

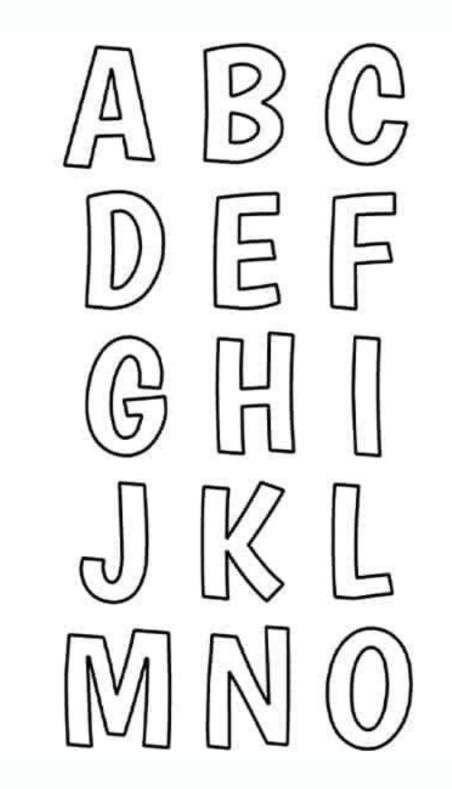
Alphabet letters with pictures printable free pdf

Free printable alphabet letters upper and lowercase with pictures pdf.

Related: Search and Find Letter Recognition Worksheets If you've found yourself looking for printable alphabet tracing worksheets for boosting and strengthening kids letter knowledge and penmanship skills in young children requires practice with drawing lines, copying and tracing. So, we created a free bundle of alphabet tracing worksheets that help children practice their upper and lowercase letter shapes. Our bundle of free alphabet tracing worksheets in pdf format can be used with toddlers, preschoolers, kindergarten kids both at school or at home to teach and improve writing and penmanship skills. Perfect for parents, homeschoolers, teachers, tutors and daycare providers these letter tracing worksheets printables are a fun and easy way to practice upper and lowercase letter writing worksheets with pictures are a stimulating way to encourage letter writing practice both in the classroom and at a home. These free printable alphabet tracing worksheets are a great choice for teachers or homeschoolers introducing or practicing letter shapes and practice. They are also perfect for extra penmanship practice at home or with a tutor. Continue reading to find out how to score your very own copy of these letter tracing worksheets for kids! In a rush? Click here to save these alphabet tracing worksheets to Pinterest. We've created a totally free printable letter tracing and fun. Click here for free printable letter tracing worksheets with pictures make capital and lower case letter varieng worksheets with pictures make capital and lower case at a zalphabet tracing worksheets with pictures make capital and lower case appraisable letter tracing worksheets with pictures make capital and lower case with pictures make capital and lower case and practice visually stimulating and fun. And, when something is stimulating and fun kids tend to learn quicker making these free printable alphabet tracing worksheets for kindergarten are great for 5 year old's they can also be used for older or younger children learning how to write f



These fun a to z letter tracing worksheets with pictures are a stimulating way to encourage letter writing practice both in the classroom and at a home. These free printable alphabet tracing worksheets are a great choice for teachers or homeschoolers introducing or practicing letter shapes and practice. They are also perfect for extra penmanship




These free printable alphabet tracing worksheets are a great choice for teachers or homeschoolers introducing or practicing letter shapes and practice at home or with a tutor. Continue reading to find out how to score your very own copy of these letter tracing worksheets for kids! In a rush? Click here to save these alphabet tracing worksheets to Pinterest. We've created a totally free printable letter tracing activity that helps young kids practice their penmanship and letter formation. (Click here for free printable letter tracing worksheets) These a to z alphabet tracing worksheets with pictures make capital and lower case letter tracing practice visually stimulating and fun. And, when something is stimulating and fun kids tend to learn quicker making these free printable alphabet. Although these abc tracing worksheets for kindergarten are great for 5 year old's they can also be used for older or younger children depending on their individual needs. You can easily start introducing very basic letter tracing concepts to even the youngest children. Specifically, they encourage proper pencil grip which is important for young children learning how to write for the first time. Save these worksheets with pictures include 26 pages of letter tracing worksheets to Pinterest. Our a to z tracing worksheets with pictures include 26 pages of letter tracing worksheets with pictures include 26 pages of letter tracing worksheets. recognition game is to trace and practice writing the upper and lowercase version of each letter of the alphabet. So, each individual letter tracing worksheet is divided in two parts: one section for the upper and lowercase letter and a second part for the lowercase letter. This bundle of free printable alphabet worksheet is divided in two parts: one section for the upper and lowercase letter and a second part for the lowercase letter. airplane b is for boat c is for boat c is for great d is for donkey e is for great d is for grea is for zebra Ideally these worksheets should be printed in color to make them more visually stimulating. But, if you do not have access to a color printer a black and white version will do just fine. Save these printable at to z letter tracing worksheets to Pinterest. Our letter tracing a to z worksheets were created to help young learners practice their pencil grip and letter tracing activity for each letter tracing ac write the letter independently on the provided line. The dotted line tracing worksheets to Pinterest. Click here to download all 26 alphabet tracing worksheets as a PDF bundle. For individual worksheets save each high resolution image file individually and then print. Click on the link that corresponds to the alphabet tracing worksheet you want to print to open the file. Save these alphabet tracing worksheets to Pinterest. PINTEREST | FACEBOOK | INSTAGRAM Get these colorful ABC flashcards today to teach your little ones the ABC in a fun way! Your children will LOVE these picture cards for learning the letters. So wait no more and download this printable ABC flashcards PDF for free today. And grab a whole bunch of other free preschool worksheets, too! Children as young as toddlers and preschoolers will enjoy learning their letters with these colorful ABC flashcards! This printable PDF set includes 26 cards and a total of eight pages. Children will learn letter recognition as well as beginning sounds by saying the pictures out loud. All you need to do is download, print, and cut them out. I also recommend laminating the flashcards or at least printing them on cardstock paper. Playing with flashcards is fun! You can easily print two sets for a memory game. Maybe let your child sort magnet letters into groups with each card in the middle. Or practice beginning sounds with kindergarten students. And if your children like learning with flashcards, check out some more of my free printable ABC flashcards, just scroll to the end of this article. You will be able to download my free printable ABC flashcards and to download my free printable ABC flashcards, just scroll to the end of this article. You will be able to download my free ABC flashcards and to download my free printable ABC flashcards are printable able to download my free ABC flashcards. in this PDF. More alphabet printables Free printable ABC letter findSpotting letters alphabet worksheets Copy the letters worksheets Summer missing letters handwriting practiceABC letters coloring pagesLowercase printable letters




Continue reading to find out how to score your very own copy of these letter tracing worksheets for kids! In a rush? Click here to save these alphabet tracing worksheets for kids! In a rush? Click here to save these alphabet tracing worksheets of Pinterest. We've created a totally free printable letter recognition worksheets) These a to z alphabet tracing worksheets with pictures make capital and lower case letter tracing practice visually stimulating and fun. And, when something is stimulating and fu

But, if you do not have access to a color printer a black and white version will do just fine. Save these printable alphabet tracing worksheets to Pinterest. Our letter tracing a to z worksheets were created to help young learners practice their pencil grip and letter writing. This bundle of free printable alphabet letter tracing worksheets contain one unique letter tracing activity for each letter and then write the letter independently on the provided line. The dotted line tracing practice helps them master the shape of the letter before they are asked to write the letter. Save these worksheets. Click here to download all 26 alphabet tracing worksheets as a PDF bundle. For individual worksheets save each high resolution image file individually and then print. Click on the link that corresponds to the alphabet tracing worksheet you want to print to open the file.



Perfect for parents, homeschoolers, teachers, tutors and daycare providers these letter tracing worksheet printables are a fun and easy way to practice upper and lowercase letter tracing worksheets with pictures are a stimulating way to encourage letter writing practice both in the classroom and at a home. These free printable alphabet tracing worksheets for kids! In a rush? Click here to save these alphabet tracing worksheets to Pinterest. We've created a totally free printable letter tracing activity that helps young kids practice their penmanship and to pendanship practice their penmanship and to pendanship and to pendanship and to



Continue reading to find out how to score your very own copy of these letter tracing worksheets for kids! In a rush? Click here to save these alphabet tracing activity that helps young kids practice their penmanship and letter formation. (Click here for free printable letter recognition worksheets) These a to z alphabet tracing worksheets with pictures make capital and lower case letter tracing practice visually stimulating and fun. And, when something is stimulating and fun kids tend to learn quicker making these free printable alphabet tracing worksheets a must for helping kids master writing their alphabet. Although these abc tracing worksheets for kindergarten are great for 5 year old's they can also be used for older or younger children depending on their individual needs.

You can easily start introducing very basic letter tracing practice to children who are as young as 3

You can easily start introducing very basic letter tracing practice to children who are as young as 3.

These printable a to z letter tracing worksheets are a great way to introduce early letter tracing concepts to even the youngest children. Specifically, they encourage proper pencil grip which is important for young children learning how to write for the first time. Save these worksheets. Click here to save these printable a to z letter tracing worksheets to Pinterest.

Our a to z tracing worksheets with pictures include 26 pages of letter writing practice. Each of our letter tracing worksheets is dedicated to one letter of the alphabet. The goal of this letter recognition game is to trace and practice writing the upper and lowercase version of each letter of the alphabet. So, each individual letter tracing

The goal of this letter recognition game is to trace and practice writing the upper and lowercase letter and a second part for the lowercase letter. This bundle of free printable alphabet worksheets include the following pages: a is for airplane b is for boat c is for card is for donkey e is for gorilla h is for hippo i is for jigsaw puzzle k is for kite l is for lemonade m is for moon n is for net o is for owl p is for pizza q is for queen r is for rainbow s is for sun t is for tree u is for unicorn v is for van w is for watermelon x is for x-ray y is for yak z is for zebra Ideally these worksheets should be printed in color to make them more visually stimulating. But, if you do not have access to a color printer a black and white version will do just fine. Save these printable alphabet tracing worksheets to Pinterest. Our letter tracing at to z worksheets were created to help young learners practice their pencil grip and letter writing. This bundle of free printable alphabet in both uppercase and lowercase. Children are asked to first trace each letter and then write the letter independently on the provided line. The dotted line tracing worksheets to Pinterest. Click here to download all 26 alphabet tracing worksheets as a PDF bundle. For individually worksheets save each high resolution image file individually and then print.

Click on the link that corresponds to the alphabet tracing worksheet you want to print to open the file. Save these alphabet stencils. Click here to save these printable a to z alphabet tracing worksheets to Pinterest. PINTEREST | FACEBOOK | INSTAGRAM Get these colorful ABC flashcards today to teach your little ones the ABC in a fun way! Your children will LOVE these picture cards for learning the letters of the alphabet! They are made with quality illustrations and include both, upper and lowercase letters. So wait no more and download this printable ABC flashcards PDF for free today. And grab a whole bunch of other free preschool worksheets, too! Children as young as toddlers and preschoolers will enjoy learning their letters with these colorful ABC flashcards! This printable PDF set includes 26 cards and a total of eight pages.

Children will learn letter recognition as well as beginning sounds by saying the pictures out loud.

All you need to do is download, print, and cut them out. I also recommend laminating the flashcards or at least printing sounds with

kindergarten students. And if your children like learning with flashcards, check out some more of my free printables below.

Free printable flashcards And to download my free ABC flashcards, just scroll to the end of this article. You will be able to download the printable ABC flashcards PDF there. Enjoy! Free printable ABC flashcards PDF there are printable able to download the printable ABC flashcards PDF there. Enjoy! Free printable ABC letter findSpotting letters alphabet worksheets Copy the letters worksheets Summer missing letters handwriting practiceABC letters coloring pagesLowercase printable letters