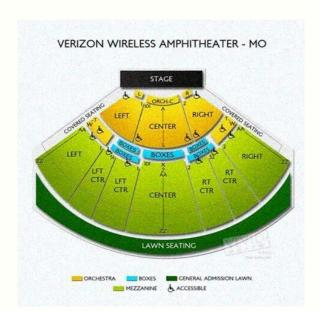
I'm not robot	<u> </u>
	reCAPTCHA


I am not robot!

Seat numbers at hollywood casino amphitheater. Hollywood amphitheater seating chart with seat numbers. Hollywood casino amphitheater interactive seating chart. Usana amphitheater seating chart seating chart seating chart st louis. Hollywood amphitheater seating chart view from my seat.

. If you are looking for a **hollywood amphitheater seating chart**, you might want to know more about the different sections and views at the Hollywood Casino Amphitheatre in St. Louis. Here are some tips and highlights to help you choose the best seats for your event. - Section 204: This section has a great view of the stage from the front. You can enjoy the performance without any obstructions or angles. - VIP Boxes: These are located behind sections 101-103 and offer a private and comfortable seating experience. You can adjust your chairs and tables as you like and enjoy the perks of the VIP lounge. - Lawn Seats: These are open and uncovered seats on the grassy area behind the pavilion. You can bring your own blankets or chairs and find a spot near the center or the sides. You can also watch the video screens on the pavilion for a closer look at the stage. You can feel the energy and excitement of the crowd and the performers, but be prepared to stand for the whole show and deal with some pushing and shoving. - Reserved Seating: These are the numbered seats in the pavilion that are divided into two levels: the 100's are farther back and have eight sections: 201-208. The seats in the center sections (102, 202, 206) have the best views, while the seats in the side sections (201, 207, 208) have some angle issues. - Covered and Shaded Seats: Many seats in the pavilion have some protection from the sun or rain, depending on the time of day and the weather.



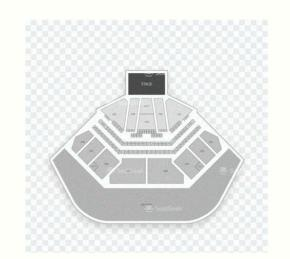
Here are some tips and highlights to help you choose the best seats for your event. - Section 204: This section has a great view of the stage from the front. You can enjoy the performance without any obstructions or angles. - VIP Boxes: These are located behind sections 101-103 and offer a private and comfortable seating experience. You can adjust your chairs and tables as you like and enjoy the perks of the VIP lounge. - Lawn Seats: These are open and uncovered seats on the grassy area behind the pavilion. You can bring your own blankets or chairs and find a spot near the center or the sides. You can also watch the video screens on the pavilion for a closer look at the stage. - Pit Tickets: These are standing-only tickets that get you as close as possible to the stage. You can feel the energy and excitement of the crowd and the performers, but be prepared to stand for the whole show and deal with some pushing and shoving. - Reserved Seating: These are the numbered seats in the pavilion that are divided into two levels: the 100's and the 200's. The 100's are closer to the stage and have three sections: 101-103. The 200's are farther back and have eight sections: 201-208. The seats in the side sections (102, 202, 206) have some angle issues. - Covered and Shaded Seats: Many seats in the pavilion have some except from the time of day and the weather. Here are some examples of seats that are at least partly covered or shaded. To check the coverage of any seats, you can use the seat finder tool on the website. - Section 101: All seats are covered - Section 202: Rows AA - JJ are covered - Section 201: Rows 1 - MM are covered - VIP Box Seats: All seats are covered You can also read some reviews from other fans who have attended events at the Hollywood Casino Amphitheatre and see what they thought of their seats. Here are some excerpts from the reviews: - "Fantastic Night!" - **** *** - I loved these seats! They were right in the center of the stage and I could see everything clearly.



If you are looking for a **hollywood amphitheater seating chart**, you might want to know more about the different sections and views at the Hollywood Casino Amphitheatre in St. Louis.



You can enjoy the performance without any obstructions or angles. - VIP Boxes: These are located behind sections 101-103 and offer a private and comfortable seating experience. You can adjust your chairs and tables as you like and enjoy the perks of the VIP lounge. - Lawn Seats: These are open and uncovered seats on the grassy area behind the pavilion.



You can enjoy the performance without any obstructions or angles. - VIP Boxes: These are located behind sections 101-103 and offer a private and comfortable seating experience. You can adjust your chairs and tables as you like and enjoy the perks of the VIP lounge. - Lawn Seats: These are open and uncovered seats on the grassy area behind the



Hollywood amphitheater seating chart view from my seat.

. If you are looking for a **hollywood amphitheater seating chart**, you might want to know more about the different sections and views at the Hollywood Casino Amphitheater in St. Louis. Here are some tips and highlights to help you choose the best seats for your event. - Section 204: This section has a great view of the stage from the front. You can enjoy the performance without any obstructions or angles. - VIP Boxes: These are located behind sections 101-103 and offer a private and comfortable seating experience. You can adjust your chairs and tables as you like and enjoy the perks of the VIP lounge. - Lawn Seats: These are open and uncovered seats on the grassy area behind the pavilion. You can bring your own blankets or chairs and find a spot near the center or the sides. You can also watch the video screens on the pavilion for a closer look at the stage. - Pit Tickets: These are standing-only tickets that get you as close as possible to the stage and excitement of the crowd and the performers, but be prepared to stand for the whole show and deal with some pushing and shoving. - Reserved Seating: These are the numbered seats in the pavilion that are divided into two levels: the 100's are closer to the stage and have three sections: 101-103. The 200's are farther back and have eight sections: 201-208. The seats in the seats in the side sections (201, 207, 208) have some angle issues. - Covered and Shaded Seats: Many seats in the pavilion have some protection from the sun or rain, depending on the time of day and the weather. Here are some examples of seats that are at least partly covered or shaded. To check the coverage of any seat, you can use the seat finder tool on the website.

- Section 101: All seats are covered - Section pit: All seats are covered - Section 202: Rows 1 - MM are covered - Section 201: Rows 2 - MM are covered - Section 201: Rows 2 - MM are covered - Section 201: Rows 2 - MM are covered - Section 201: Rows 2 - MM are covered - Section 201: Rows 2 - MM are covered - Section 201: Rows 2 - MM are covered - Section 201: Rows 2 - MM are covered - Section 201: Rows 2 - MM are covered - Section 201: Rows 2 - MM are covered - Section 201: Rows 3 - MM are covered - Section 201: Rows 3 - MM are covered - Section 201: Rows 3 - MM are covered - Section 201: Rows 3 - MM are covered - Section 201: Rows 3 - MM are covered - Section 201: Rows 3 - MM are covered - Section 201: Rows 3 - MM are covered - Section 201: Rows 3 - MM are covered - Section 201: Rows 3 - MM are covered - Section 201: Rows 3 - MM are covered - Section 201: Rows 3 - MM are covered - Section 201: Rows 3 - MM are covered - Section 201: Rows 3

| Pit | - | - | | 101 | A-Z | 1-50 | | 102 | A-Z | 1-50 | | 104 | A-Z | 1-50 | | 105 | A-Z | 1-50 | 105 | A-Z | 1-

your tickets or arrive at the venue. This way, you can avoid any confusion or disappointment. Enjoy the show!