




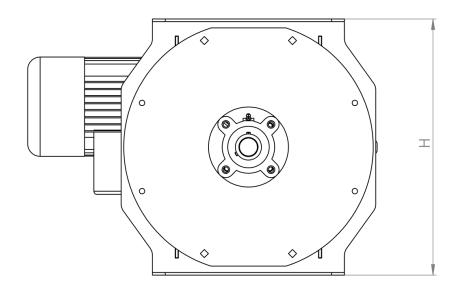
VS series valves are made of welded steel sheet and then galvanized and painted with epoxy powders. The rotor, which is also made of steel composed sheet, has easily replaceable rubber end parts, which can also be optionally supplied in vulkollan if it is necessary to dose hot products. They are supplied with gearmotor or if it is necessary to vary the revolutions in motion, even with variable speed motors or motor inverters.

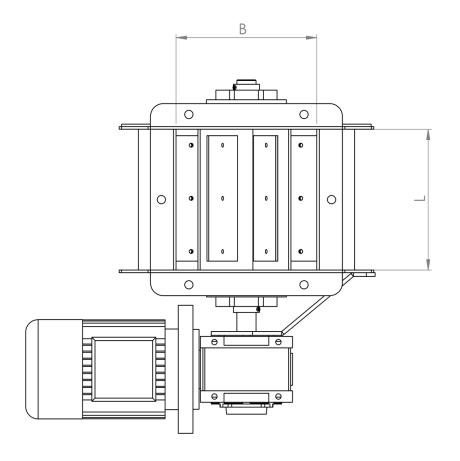
They are suitable for the transport of materials and waste of all types.

The VS series valves can be built in the most diverse materials and with surface treatments specific to the required applications. The series is built with modular sides, which leaving the width unchanged, allows you to customize the length to the specific measures of the customer (thus you will have an almost infinite range of sizes and capacities). VS valves, being able to vary the length, allow to carry out unloading of storage silos on the radius or at the end of conveyor belts, without making any section change or reduction, facilitating unloading and dosing. For special executions such as vulkollan or viton blades, stainless steel case, plastic or rilsanized materials, please contact us given the infinite options and possible customizations.









Model	Liters [L]	B [mm]	H [mm]	L [mm]	RPM	Power [kW]	Flow [l/min]
170	7	170	315	170	17,5	0,37/0,55	122
	/				35	0,55/0,75	420
	9	170		220	17,5	0,55	157,5
	9				35	0,75	315
200	12	200	360	200	17,5	0,55	210
					35	0,75	420
	16			270	17,5	0,35/0,55	280
					35	0,55/0,75	580
	30			370	17,5	0,75	385
					35	1,1	770
220	15	220	400	220	17,5	0,75	262
	15				35	1,1	525
	22			320	17,5	0,75	262
	22				35	1,1	525
	35	220		500	17,5	1,1	612
	33				35	1,5	1225
	40			700	17,5	1,1	857
	49				35	1,5	1176
270	35	270	480	270	17,5	1,1	612
	33				24	1,5	1176
	65			500	17,5	1,5	1137
					24	2,2	1560
	120			1000	14	1,5	1137
	130				17,5	2,2	1560
320	51	320	560	320	17,5	1,1	892
					35	2,2	1785
	112			700	14	1,5	1568
					17,5	2,2	1960
370	77 105	370	647,5	370	17,5	1,5	1137
					24	2,2	1560
				500	14	1,5	1470
					17,5	2,2	1840
	147			700	14	2,2	2058
					17,5		2570

The models, the dimensions and the motors with the various capacities can be modified by expanding the table above, according to the required needs.

